Powered by 4CAS





Published - 24 January 2019 05:19

EUR/USD Daily



USD/CHF Daily



USD/JPY Daily



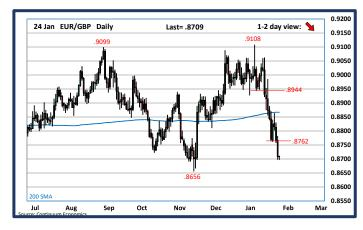
EUR/CHF Daily



GBP/USD Daily



EUR/GBP Daily



Strong uptrend



Weak uptrend or higher in range



➡ Sideways or in range



Weak downtrend or lower in range



Strong downtrend

Copyright and Disclaimer. Analyst Certification: I, Paul Bednarczyk, certify that the views expressed herein are those of the 4CAST Research Team and are clear, fair and not misleading at the time of publication. They have not been influenced by any relationship, either a personal relationship of mine or a relationship of the firm, to any entity described or referred to herein nor to any client of 4CAST nor has any inducement been received in relation to those views. I further certify that in the preparation and publication of this report I have at all times followed all relevant 4CAST compliance protocols including those reasonably seeking to prevent the receipt or misuse of material non-public information. Disclaimer: 4CAST-RGE LIMITED (company number: 10179978) and all of its affiliates (hereafter, 4CAST) do not conduct "investment research" as defined in the FCA Conduct of Business Sourcebook (COBS) section 12 nor do they provide "advice about securities" as defined in the Regulation of Investment Advisors by the U.S. SEC. 4CAST is not regulated by the SEC or by the FCA or by any other regulatory body. This research report has not been prepared in accordance with legal requirements designed to promote the independence of investment research and is not subject to any prohibition on dealing ahead of the dissemination of investment research. Nonetheless, 4CAST has an internal policy that prohibits "front-running" and that is designed to minimize the risk of receiving or misusing confidential or potentially material non-public information. The views and conclusions expressed here may be changed without notice. 4CAST, its partners and employees make no representation about the completeness or accuracy of the data, calculations, information or opinions contained in this report. This report may not be copied, redistributed or reproduced in part or whole without 4CAST's express permission. Information contained in this report or relied upon in its construction may previously have been disclosed under a consulting agreement with one or more clients. The prices of securities referred to in the report may rise or fall and past performance and forecasts should not be treated as a reliable indicator of future performance or results. This report is not directed to you if 4CAST is barred from doing so in your jurisdiction. Nor is it an offer or solicitation to buy or sell securities or to enter into any investment transaction or use any investment service..

Powered by 4CAS



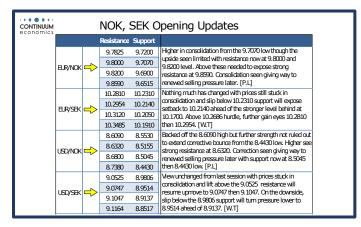


NOK/SEK Daily

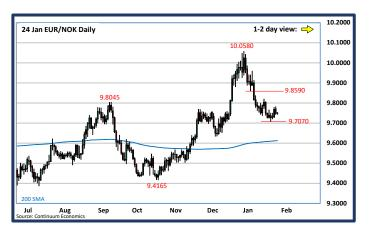
Published - 24 January 2019 05:19



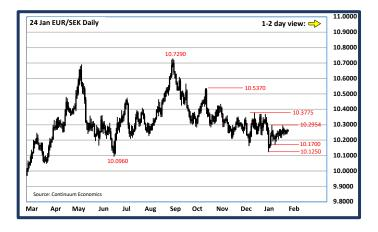
NOK, SEK Opening Updates



EUR/NOK Daily



EUR/SEK Daily



USD/NOK Daily



USD/SEK Daily



Strong uptrend



Weak uptrend or higher in range



➡ Sideways or in range



Weak downtrend or lower in range



Strong downtrend

Copyright and Disclaimer. Analyst Certification: I, Paul Bednarczyk, certify that the views expressed herein are those of the 4CAST Research Team and are clear, fair and not misleading at the time of publication. They have not been influenced by any relationship, either a personal relationship of mine or a relationship of the firm, to any entity described or referred to herein nor to any client of 4CAST nor has any inducement been received in relation to those views. I further certify that in the preparation and publication of this report I have at all times followed all relevant 4CAST compliance protocols including those reasonably seeking to prevent the receipt or misuse of material non-public information. Disclaimer: 4CAST-RGE LIMITED (company number: 10179978) and all of its affiliates (hereafter, 4CAST) do not conduct "investment research" as defined in the FCA Conduct of Business Sourcebook (COBS) section 12 nor do they provide "advice about securities" as defined in the Regulation of Investment Advisors by the U.S. SEC. 4CAST is not regulated by the SEC or by the FCA or by any other regulatory body. This research report has not been prepared in accordance with legal requirements designed to promote the independence of investment research and is not subject to any prohibition on dealing ahead of the dissemination of investment research. Nonetheless, 4CAST has an internal policy that prohibits "front-running" and that is designed to minimize the risk of receiving or misusing confidential or potentially material non-public information. The views and conclusions expressed here may be changed without notice. 4CAST, its partners and employees make no representation about the completeness or accuracy of the data, calculations, information or opinions contained in this report. This report may not be copied, redistributed or reproduced in part or whole without 4CAST's express permission. Information contained in this report or relied upon in its construction may previously have been disclosed under a consulting agreement with one or more clients. The prices of securities referred to in the report may rise or fall and past performance and forecasts should not be treated as a reliable indicator of future performance or results. This report is not directed to you if 4CAST is barred from doing so in your jurisdiction. Nor is it an offer or solicitation to buy or sell securities or to enter into any investment transaction or use any investment service..

Powered by 4CAS





Published - 24 January 2019 05:19

		Trends	Res 4	Res 3	Res 2	Res 1	Spot	Sup 1	Sup 2	Sup 3	Sup 4	MA20	MA50	MA200	RSI 9
	EUR/SEK	\rightarrow	10.3485	10.3120	10.2954	10.2810	10.2656	10.2310	10.2140	10.2050	10.1910	10.2358	10.2691	10.3443	55
	EUR/NOK	→	9.8590	9.8200	9.8000	9.7825	9.7542	9.7200	9.7070	9.6900	9.6515	9.8012	9.7883	9.6115	43
Scandies	USD/SEK	→	9.1164	9.1047	9.0747	9.0525	9.0149	8.9806	8.9514	8.9137	8.8517	8.9601	9.0146	8.9323	56
	USD/NOK	\rightarrow	8.7380	8.6800	8.6320	8.6090	8.5658	8.5530	8.5155	8.5045	8.4430	8.5790	8.5920	8.3004	48
	EUR/DKK	Ŋ	7.4770	7.4705	7.47~	7.4685	7.4662	7.4600-5~	7.4575	7.4558	7.4545~	7.4659	7.4648	7.4569	55
	NOK/SEK	\rightarrow	1.0668	1.0612	1.0560	1.0530	1.0514	1.0478	1.0457	1.0437	1.0386	1.0437	1.0484	1.0756	59
	EUR/USD	\rightarrow	1.1540	1.1490	1.1442	1.1411	1.1386	1.1374	1.1336	1.1309	1.1270	1.1422	1.1389	1.1580	46
	USD/JPY	\rightarrow	111.38	110.81	110.46	110.00	109.53	109.09	108.60	108.00	107.77	109.01	111.21	111.24	52
	EUR/GBP	7	.8867	.8863	.8803	.8762	0.8708	.8697	.8656	.8621	.8603	0.8905	0.8928	0.8866	24
	GBP/USD	7	1.3258	1.3236	1.3175	1.3150	1.3069	1.3000	1.2940	1.2853	1.2823	1.2825	1.2756	1.3063	71
	USD/CHF	\rightarrow	1.0087	1.0036	1.0008	0.9990	0.9940	0.9904	0.9856	0.9800	0.9770	0.9872	0.9912	0.9902	58
Majors	EUR/JPY	\rightarrow	126.14	125.51	125.41	125.09	124.70	124.05	123.40	122.40	122.00	124.52	126.67	128.82	49
Σa	EUR/CHF	71	1.1470	1.1436	1.1368	1.1350	1.1317	1.1298	1.1278	1.1247	1.1210	1.1277	1.1292	1.1468	58
	AUD/USD	\rightarrow	.7235	.7222	.7176	.7160	0.7107	.7054	.7017	.6950	.6900	0.7127	0.7174	0.7302	41
	USD/CAD	71	1.3475	1.3400	1.3362	1.3357	1.3350	1.3289	1.3201	1.3118	1.3112	1.3364	1.3363	1.3114	53
	NZD/USD	7	.6912	.6880	.6849	.6800	0.6774	.6754	.6733	.6705	.6672	0.6752	0.6793	0.6768	53
	EUR/CAD	\rightarrow	1.5390/00	1.5330	1.5300	1.5250	1.5198	1.5097	1.5078	1.5039	1.5000	1.5265	1.5220	1.5186	49
	GBP/JPY	↑	145.51	144.75	144.22	143.93	143.1700	142.21	141.62	140.61	139.50	139.7995	141.8364	145.2867	72
	USD/CNH	7	6.8685	6.8540	6.8249	6.8187	6.7965	6.7720	6.7524	6.7364	6.7113	6.8187	6.8713	6.7412	44
	USD/ZAR	71	14.2775	14.2000	14.0000	13.9000	13.8300	13.6350	13.5960	13.5346	13.2500	13.9675	14.0662	13.8113	43
	USD/BRL	7	3.9660	3.8555	3.8205	3.8045	3.7648	3.7270	3.6742	3.6422	3.5811	3.7655	3.8236	3.8124	50
	USD/MXN	7	19.476	19.378	19.240	19.170	19.060	18.965	18.871	18.843	18.726	19.254	19.828	19.463	37
E	EUR/PLN	\rightarrow	4.3428	4.3375	4.3122	4.3080~	4.2891	4.2800~	4.2735~	4.2650~	4.2445	4.2904	4.2906	4.2935	52
ш.	EUR/CZK	\rightarrow	25.85-90~	25.80~	25.787	25.712	25.689	25.613	25.56~	25.520	25.415	25.618	25.781	25.741	60
	EUR/HUF	. ↓	325.00	324.29	322.50	320.63	317.93	316.56	316.10	315.00	312.65	320.35	321.59	321.81	32
	EUR/TRY	71	6.2778	6.2204	6.1490	6.0855	6.0339	5.9797	5.9562	5.8185	5.7792	6.1318	6.0697	6.1027	40
	USD/PLN	71	3.8750~	3.8410~	3.8140	3.8010	3.7677	3.7165	3.7122	3.6890	3.6205	3.7562	3.7675	3.7094	55
	USD/RUB	\rightarrow	67.34	67.12	66.68	66.62	66.11	65.91	65.48	65.39	64.93	67.31	67.18	65.31	33
ts	S&P 500 Futures	\rightarrow	2711	2700	2678	2673	2639	2627	2620	2616	2600	2642	2694	2760	16
Other Markets	DAX Futures	\rightarrow	11566	11400	11254	11140	11059	11000	10814	10600	10268	10827	11000	12037	59
	US 10y Futures	\rightarrow	123-08	122-24	122-09	121-24	121.15	121-02	121-00	120-16	120-07	124.47	121.04	119.84	86
	Bund Futures	\rightarrow	165.87	165.20	165.10	165.00	164.67	164.00	163.84	163.42	163.15	160.68	160.13	158.85	42
	WTI Oil Futures	\rightarrow	55.86	54.55	54.24	53.64	52.39	51.80	50.98	50.38	49.71	49.82	51.01	64.44	58

Copyright and Disclaimer. Analyst Certification: I, Paul Bednarczyk, certify that the views expressed herein are those of the 4CAST Research Team and are clear, fair and not misleading at the time of publication. They have not been influenced by any relationship, either a personal relationship of mine or a relationship of the firm, to any entity described or referred to herein nor to any client of 4CAST nor has any inducement been received in relation to those views. I further certify that in the preparation and publication of this report I have at all times followed all relevant 4CAST compliance prototols including those reasonably seeding to prevent the receipt or misuse of material non-public information. Disclaimer: 4CAST-RGE LIMITED (company number: 10179978) and all of its affiliates (hereafter, 4CAST) do not conduct "investment research" so defined in the FCA Conduct of Business Sourcebook (COBS) section 12 not regulated by the SEC or by the FCA or by any other regulatory body. This research report has not been prepared in accordance with legal requirements designed to promote the independence of investment research and is not subject to any prohibition on dealing ahead of the dissemination of investment research. Nonetheless, 4CAST has an internal policy that prohibits "front-running" and that is designed to minimize the risk of receiving or misusing confidential or potentially material non-public information. The views and conclusions expressed here may be changed without notice. 4CAST, its partners and employees make no representation about the completeness or accuracy of the data, calculations, information or opinions contained in this report. This report may not be copied, redistributed or reproduced in part or whole without 4CAST's express permission. Information contained in this report or results. This report is not directed to you if 4CAST is barred from doing so in your jurisdiction. Nor is it an offer or solicitation to buy





		Trends	Res 4	Res 3	Res 2	Res 1	Spot	Sup 1	Sup 2	Sup 3	Sup 4	MA20	MA 50	MA 200	RSI 9
Scandies	EUR/SEK	\rightarrow	10.3485 27 Dec high	10.3120 28 Dec high	10.2954 3 Jan high	10.2810 18 Jan high	10.2656	10.2310 18 Jan low	10.2140 16 Jan low	10.2050 11 Jan low	10.1910 9 Jan 19 low	10.2358	10.2691	10.3443	55
	EUR/NOK	\rightarrow	9.8590 2 Jan low	9.8200 14 Jan high	9.8000 figure	9.7825 23 Jan high	9.7542	9.7200 21Jan low	9.7070 18 Jan low	9.6900 11 Dec low	9.6515 10 Dec low	9.8012	9.7883	9.6115	43
	USD/SEK	\rightarrow	9.1164 14 Dec high	9.1047 26 Dec high	9.0747 3 Jan high	9.0525 17 Jan high	9.0149	8.9806 18 Jan low	8.9514 16 Jan low	8.9137 14 Jan low	8.8517 2,7 Jan 19 low	8.9601	9.0146	8.9323	56
	USD/NOK	\rightarrow	8.7380 27 Dec low	8.6800 3 Jan low	8.6320 2 Jan low	8.6090 23 Jan high	8.5658	8.5530 23 Jan low	8.5155 18 Jan low	8.5045 15 Jan low	8.4430 11 Jan low	8.5790	8.5920	8.3004	48
	EUR/DKK	71	7.4770 Apr- 15 high	7.4705 15-Apr-15 high	7.47~ early Apr- 15 lows	7.4685 May-15 high. Dec/	7.4662	7.4600-5~ late-Nov, st Dec lo	7.4575 8-Novlow	7.4558 5-Oct low	7.4545~ early Oct lows	7.4659	7.4648	7.4569	55
	NOK/SEK	\rightarrow	1.0668 12 Dec high	1.0612 13 Dec high	1.0560 18 Jan high	1.0530 22 Jan high	1.0514	1.0478 22 Jan low	1.0457 15 Jan low	1.0437 14 Jan low	1.0386 3 Jan high	1.0437	1.0484	1.0756	59
Majors	EUR/USD	\rightarrow	1.1540 11 Jan high	1.1490 15 Jan high	1.1442 14 Jan low	1.1411 18 Jan high	1.1386	1.1374 22 Jan high	1.1336 22 Jan low	1.1309 3 Jan low	1.1270 14 Dec low	1.1422	1.1389	1.1580	46
	USD/JPY	\rightarrow	111.38 26 Dec high	110.81 20 Dec low	110.46 27 Dec low	110.00 figure	109.53	109.09 8 Jan high	108.60 11 Jan high	108.00 figure	107.77 10 Jan low	109.01	111.21	111.24	52
	EUR/GBP	R	.8867 200-dayMA	.8863 21Jan high	.8803 21Jan low	.8762 18 Jan low	0.8708	.8697 15 Nov low	.8656 13 Nov low	.8621 2018 low, 17 Apr	.8603 24 May 17 low	0.8905	0.8928	0.8866	24
	GBP/USD	7	1.3258 12 Oct high	1.3236 16 Oct high	1.3175 7 Nov high	1.3150 8 Nov high	1.3069	1.3000 17 Jan high	1.2940 23 Jan low	1.2853 22 Jan low	1.2823 16 Jan low	1.2825	1.2756	1.3063	71
	USD/CHF	\rightarrow	1.0087 16 Nov high	1.0036 15 Nov low	1.0008 Dec high	0.9990 23 Jan high	0.9940	0.9904 200-day MA	0.9856 11 Jan high	0.9800 14 Jan low	0.9770 intraday level	0.9872	0.9912	0.9902	58
	EUR/JPY	\rightarrow	126.14 intraday level	125.51 25 Dec low	125.41 31Dec low	125.09 9 Jan high	124.70	124.05 17 Jan low	123.40 15 Jan low	122.40 intraday level	122.00 figure	124.52	126.67	128.82	49
	EUR/CHF	7	1.1470 6-8 Nov highs	1.1436 19 Nov high	1.1368 29 May low	1.1350 20 Dec high	1.1317	1.1298 18 Jan low	1.1278 3 Jan high	1.1247 14, 15 Jan lows	1.1210 9 Jan low	1.1277	1.1292	1.1468	58
	AUD/USD	\rightarrow	.7235 11 Jan high	.7222 17 Jan high	.7176 14 Jan low	.7160 22 Jan high	0.7107	.7054 intraday level	.7017 Dec low, 27	.6950 Intraday level	.6900 figure	0.7127	0.7174	0.7302	41
	USD/CAD	7	1.3475 TL level	1.3400 figure	1.3362 50-day MA	1.3357 22 Jan high	1.3350	1.3289 22 Jan low	1.3201 100-day MA	1.3118 61.8% from Oct lov	1.3112 200-day MA	1.3364	1.3363	1.3114	53
	NZD/USD	7	.6912 11 Dec high	.6880 18 Dec high	.6849 15 Jan high	.6800 figure	0.6774	.6754 22 Jan high	.6733 intraday level	.6705 22 Jan low	.6672 4 Jan low	0.6752	0.6793	0.6768	53
	EUR/CAD	\rightarrow	L.5390/00 50% ret; break levi	1.5330 38.2% ret of Dec-	1.5300 intraday congestic	1.5250 intraday pivot	1.5198	1.5097 61.8% ret of Oct- D	1.5078 14 Dec (w) low	1.5039 18 Jan (w) low	1.5000 congestion	1.5265	1.5220	1.5186	49
	GBP/JPY	1	145.51 3 Dec high	144.75 4 Dec high	144.22 7 Dec high	143.93 13 Dec high	143.17	142.21 17 Jan high	141.62 23 Jan low	140.61 22 Jan low	139.50 17 Jan low	139.80	141.84	145.29	72
	USD/CNH	71	6.8685 8 Jan high	6.8540 9 Jan high	6.8249 4 Dec low	6.8187 21Jan high	6.7965	6.7720 18 Jan low	6.7524 17 Jan low	6.7364 11 Jan low	6.7113 18 Jul low	6.8187	6.8713	6.7412	44
	USD/ZAR	7	14.2775 21Dec low	14.2000 congestion	14.0000 congestion	13.9000 congestion	13.830	13.6350 16 Jan (w) low	13.5960 50% ret of Feb-Se	13.5346 Decemberlow	13.2500 break level	13.968	14.066	13.811	43
	USD/BRL	7	3.9660 Jun high	3.8555 100-day MA	3.8205 50-dayMA	3.8045 200-day MA	3.7648	3.7270 18 Jan low	3.6742 09 Jan low	3.6422 26 Oct low	3.5811 29 Oct low	3.7655	3.8236	3.8124	50
EM	USD/MXN	R	19.476 7 Jan high	19.378 9 Jan high	19.240 22 Jan high	19.170 23 Jan high	19.060	18.965 18 Jan low	18.871 17 Jan low	18.843 18 Oct low	18.726 16 Oct low	19.254	19.828	19.463	37
	EUR/PLN	\rightarrow	4.3428 Aug high	4.3375 20-Nov high	4.3122 3- Jan YTD high	4.3080~ downtrend frend-	4.2891	4.2800~ uptrend fr Sep	4.2735~ Nov, early- Dec lov	4.2650~ mid-Aug, Sep lows	4.2445 Auglow	4.2904	4.2906	4.2935	52
	EUR/CZK	\rightarrow	25.85-90~ Dec high volume	25.80~ down trend fr Nov	25.787 2- Jan YTD high	25.712 23 Jan high	25.689	25.613 23 Jan low	25.56~ uptrends fr Apr, Fe	25.520 7-Jan YTD low	25.415 19-Sep low	25.618	25.781	25.741	60
	EUR/HUF	↓	325.00 congestion	324.29 16 Jan (w) high	322.50 pivot	320.63 26 Dec low	317.93	316.56 June 2018 low	316.10 50% ret of 2017-20	315.00 break level	312.65 61.8% ret of 2017-	320.35	321.59	321.81	32
	EUR/TRY	71	6.2778 15 Jan high	6.2204 16 Jan high	6.1490 17 Jan high	6.0855 23 Jan high	6.0339	5.9797 26 Dec low	5.9562 19 Dec low	5.8185 29 Nov low	5.7792 2 Aug low	6.1318	6.0697	6.1027	40
	USD/PLN	71	3.8750~ May- 17 high volm	3.8410~ Aug & Oct/ 2018 h	3.8140 28-Nov, Dec high:	3.8010 3-Jan YTD high	3.7677	3.7165 10-Jan low	3.7122 22-Oct low	3.6890 16-Oct low	3.6205 26-Sep low	3.7562	3.7675	3.7094	55
	USD/RUB	\rightarrow	67.34 10 Jan high	67.12 16 Jan high	66.68 17 Jan high	66.62 22 Jan high	66.11	65.91 29 Nov low	65.48 23 Nov low	65.39 22 Nov low	64.93 24 Oct low	67.31	67.18	65.31	33
Other Markets	S&P 500 Futures	\rightarrow	2711 61.8% from Sep	2700 figure	2678 18 Jan high	2673 22 Jan high	2639	2627 intraday low	2620 50-day MA	2616 22 Jan low	2600 break level	2642	2694	2760	16
	DAX Futures	\rightarrow	11566 03 Dec high	11400 break level	11254 18 Jan high	11140 22 Jan high	11059	11000 figure	10814 17 Jan low	10600 break level	10268 27 Dec low	10827	11000	12037	59
	US 10y Futures	\rightarrow	123-08 03 Jan high	122-24 break level	122-09 14 Jan high	121-24 break level	121.15	121-02 18 Jan low	121-00 break level	120-16 50-day MA	120-07 50% from 09 Oct	124.47	121.04	119.84	86
	Bund Futures	\rightarrow	165.87 76.4% ret of 2016-	165.20 6 Sep 2017 (cont)	165.10 3 Jan (w) high	165.00 figure	164.67	164.00 congestion	163.84 18 Jan low	163.42 23.6% ret of Oct-J	163.15 27 Dec low	160.68	160.13	158.85	42
	WTI Oil Futures	\rightarrow	55.86 21Nov high	54.55 4 Dec high	54.24 22 Jan high	53.64 23 Jan high	52.39	51.80 22 Jan low	50.98 17 Jan low	50.38 14 Jan low	49.71 9 Jan low	49.82	51.01	64.44	58
						-		-							-

Copyright and Disclaimer. Analyst Certification: I, Paul Bednarczyk, certify that the views expressed herein are those of the 4CAST Research Team and are clear, fair and not misleading at the time of publication. They have not been influenced by any relationship, either a personal relationship of mine or a relationship of the firm, to any entity described or referred to herein nor to any client of 4CAST nor has any inducement been received in relation to those views. I further certify that in the preparation and publication of this report I have at all times followed all relevant 4CAST compliance protocols including those reasonably seeking to prevent the receipt or misuse of material non-public information. Disclaimer: 4CAST-RGE LIMITED (company number: 10179978) and all of its affiliates (hereafter, 4CAST) do not conduct "investment research" as defined in the FCA Conduct of Business Sourcebook (COBS) section 12 nor do they provide "advice about securities" as defined in the Regulation of Investment Advisors by the U.S. SEC. 4CAST is not regulated by the SEC or by the FCA or by any other regulatory body. This research report has not been prepared in accordance with legal requirements designed to promote the independence of investment research and is not subject to any prohibition on dealing ahead of the dissemination of investment research. Nonetheless, 4CAST has an internal policy that prohibits "front-running" and that is designed to minimize the risk of receiving or misusing confidential or potentially material non-public information. The views and conclusions expressed here may be changed without notice. 4CAST, its partners and employees make no representation about the completeness or accuracy of the data, calculations, information or opinions contained in this report may not be copied, redistributed or reproduced in part or whole without 4CAST's express permission. Information contained in this report or relied upon in its construction may previously have been disclosed under a consulting agreement with one or more clients. The prices of securities referred to in the report may rise or fall and past performance and forecasts should not be treated as a reliable indicator of future performance or results. This report is not directed to you if 4CAST is barred from doing so in your jurisdiction. Nor is it an offer or solicitation to buy or sell securities or to enter into any investment transaction or use any investment service..